

It is better to be a part of a great whole than to be the whole of a small part ""

~Frederick Douglas

#### Today's agenda

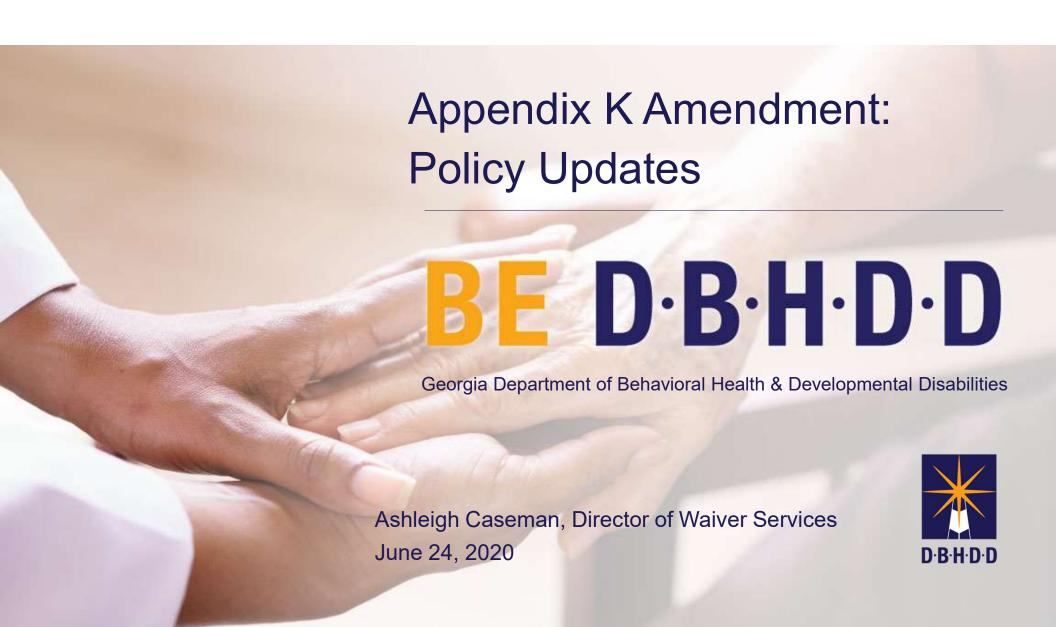
Welcome from Director Wakefield

Appendix K Amendment Updates

Appendix K Billing Technical Assistance

Reopening Updates & Recommendations

Q&A



#### Appendix K Recent Events

June 2<sup>nd</sup>, 2020 DCH submitted an Appendix K amendment for all Georgia HCBS waivers to CMS. The purpose of the Appendix K submission was to clarify waiver providers ability to bill days in excess of the Nursing Home Retainer Payment limit without the individual returning to service.

June 5th, 2020 DCH was informed by CMS that the request was denied. DCH in response has withdrawn the request as required by CMS.

June 12, 2020 DCH submitted a second Appendix K amendment to CMS for NOW & COMP waivers to request telehealth allowances for Community Access and Prevocational Services at the request of DBHDD.

June 15, 2020 CMS approved the Appendix K amendment to allow telehealth for Community Access and Prevocational Services.

#### Telehealth Community Access (CA) and Prevocational

- As a result of the Appendix K amendment, Community Access (CAG/CAI) and Prevocational Services can be billed via telehealth while the Appendix K is effective.
- Documentation of services delivered via telehealth must indicate this service delivery.
- Community Access and Prevocational Services delivered via telehealth should be billed using the Place of Service (POS) code '02'.
- Documentation must be consistent with the individual's ISP goals

#### Community Access Telehealth-Skill Building/Teaching Options

Social
Distancing
Strategies

How to Properly Wash Hands

How and When to Wear PPE

Discussing fears

Virtual
Exercise Class

How to Identify COVID-19 symptoms

How to
Communicate
COVID-19
symptoms

Other Activities

#### Prevocational Telehealth-Skill Building/Teaching Options

Social
Distancing
Strategies

How to Properly Wash Hands

How and When to Wear PPE

Discussing fears

Resume Building

Identifying Markable Strengths

Video Based Career Exploration Discussing plans to move towards competitive integrated employment

#### Retainer Updates General

- Appendix K temporarily includes retainer payments to address emergency related issues
- Retainer payments must be authorized at the level, duration and amount as outlined on the individual's PA
- Providers should bill the service as if it was delivered and document daily the reason for retainer reimbursement
- Services with retainer option can be reimbursed as retainer payment for 30 consecutive days initially and in increments of up to 7 days following a day of service.

#### Retainer Updates Policy Guidance

Initial retainers cannot exceed 30 consecutive days. After the initial 30 day retainer is billed, the provider may bill for up to seven (7) additional days of retainer, in accordance with the following:

- 1. After the expiration of the initial 30-day retainer period, the staff member for whom the retainer was billed must deliver the service to the individual for a minimum of one encounter before the provider can bill any further retainer for that staff member.
- 2. An "encounter," for these purposes, is defined as a minimum of two (2) hours of the service, delivered and billed, with a scheduled agenda and a curriculum that addresses the individual's person-centered goals, in accordance with the individual's ISP. The encounter can take place over multiple sessions, however, such multiple sessions must take place in a **single calendar day.**

#### Retainer Updates Policy Guidance Continued...

- 3. Once the staff member has delivered at least one encounter of service to the individual, the provider may bill for up to seven (7) additional days of retainer for that staff member, beginning on the later of either (i) the day after the encounter is completed, or (ii) the next day on which the individual would normally receive the service under the individual's ISP
- 4. If the staff member delivers a second or subsequent encounter of service to the individual, the provider may again bill for up to seven (7) additional days of retainer for that staff member, consistent with item (3) immediately above.

#### Retainer Updates- Example 1

- ISP authorizes Service for Monday, Wednesday, Friday each week.
- Provider has already billed 30 days of the initial retainer payments for the staff member who delivers the Service to Individual.
- Due to a COVID-19 reason, Provider now limits Service to Individual on Mondays only.
- Staff member delivers 2 hours of the Service to Individual one Monday.
- Provider may bill a retainer payment for that staff member for the following Wednesday and Friday.
- Same staff member delivers 2 more hours of the Service to Individual the following Monday.
- Provider may again bill a retainer payment for that staff member for the following Wednesday and Friday.
- Provider may continue billing retainers in this way for as long as the current version of Appendix K remains in effect.

#### Retainer Updates- Example 1 Calendar

### **July 2020**

Sunday	Monday	Tuesday	Wednesday	Thursday	Friday	Saturday
	June 29 Direct/Telehealth Service Delivery	June 30	Retainer: Day 1	2	Retainer: Day 2	4
5	Direct/Telehealth Service Delivery	7	Retainer: Day 1	9	Retainer: Day 2	11
12	Direct/Telehealth Service Delivery	14	Retainer: Day 1	16	Retainer: Day 2	18
19	20 Direct/Telehealth Service Delivery	21	Retainer: Day 1	23	24 Retainer: Day 2	25
26	27 Direct/Telehealth Service Delivery	28	29 Retainer: Day 1	30	Retainer: Day 2	

#### Operational Guidelines Version 3.0

 The recording of this discussion is a snapshot in time and is subject to change. All current policy information regarding Appendix K can be found within DD COVID-19 policy on PolicyStat





#### How Do I Stay Up to Date?



To request that your email address be added to the electronic mailing list, please send an email to <a href="mailto:DBHDD.Provider@dbhdd.ga.gov">DBHDD.Provider@dbhdd.ga.gov</a>

For questions related to Appendix K, please use the PIMS link: <a href="https://dbhddapps.dbhdd.ga.gov/PIMS/Default.aspx">https://dbhddapps.dbhdd.ga.gov/PIMS/Default.aspx</a>



# Community Access and Prevocational Services

Technical Assistance for Telehealth Billing

#### Place of Service Code for Billing Telehealth Services

For telehealth services, providers will submit claims using the procedure codes authorized on prior authorizations in addition to Place of Service Code '02'.

Place of Service Code(s)	Place of Service Name	Place of Service Description
01	Pharmacy **	A facility or location where drugs and other medically related items and services are sold, dispensed, or otherwise provided directly to patients.  (Effective October 1, 2003)
02	Telehealth	The location where health services and health related services are provided or received, through a telecommunication system.  (Effective January 1, 2017)

## Community Access and Prevocational Services

Technical Assistance for Retainer Billing

#### Procedure Codes/Place of Service Codes for Billing the Retainer

For retainer services, providers will submit claims using the procedure codes authorized on prior authorizations and the Place of Service (POS) code historically used on previous claims such as but not limited to POS '99'.

Place of Service Code(s)	Place of Service Name	Place of Service Description
99	Other Place of Service	Other place of service not identified above.

## Retainer Updates Examples Calendar Views

#### Retainer Updates- Example 1

- ISP says Service is provided Monday, Wednesday, Friday each week.
- Provider has already billed 30 days of the initial retainer payments for the regular staff member who delivers the Service to Individual.
- Due to COVID-19, Provider now limits Service to Mondays only.
- Regular staff member delivers 2 hours of the Service to Individual one Monday.
- Provider may bill a retainer payment for that regular staff member for the following Wednesday and Friday.
- Same regular staff member delivers 2 more hours of the Service to Individual the following Monday.
- Provider may again bill a retainer payment for that regular staff member for the following Wednesday and Friday.
- Provider may continue billing retainers in this way for as long as the current version of Appendix K remains in effect.

#### Calendar - Example 1

## **July 2020**

Sunday	Monday	Tuesday	Wednesday	Thursday	Friday	Saturday
	June 29 Direct/Telehealth Service Delivery	June 30	Retainer: Day 1	2	Retainer: Day 2	4
5	6 Direct/Telehealth Service Delivery	7	8 Retainer: Day 1	9	Retainer: Day 2	11
12	Direct/Telehealth Service Delivery	14	Retainer: Day 1	16	17 Retainer: Day 2	18
19	20 Direct/Telehealth Service Delivery	21	22 Retainer: Day 1	23	24 Retainer: Day 2	25
26	27 Direct/Telehealth Service Delivery	28	29 Retainer: Day 1	30	Retainer: Day 2	

#### Retainer Updates- Example 2

- ISP says Service is provided Monday, Tuesday, Wednesday, Thursday, and Friday of each week.
- Provider has already billed 30 days of the initial retainer payment for the regular staff member who delivers the Service to Individual.
- Regular staff member delivers 2 hours of the Service to Individual on Monday, June 29.
- Due to COVID-19 concerns, Provider is then unable to deliver the service to the individual again until Monday, July 13.
- Provider may bill a retainer payment for the regular staff member for up to 7 days beginning the next day—i.e. for Tuesday (June 30), Wednesday, Thursday, Friday, and following Monday, Tuesday, and Wednesday (July 8).
- Provider may not bill a retainer for the following Thursday and Friday (July 9 and 10) if no further service encounter by the staff member has occurred.
- However, if same regular staff member delivers at least 2 hours of the Service to Individual on the next following Monday (July 13), Provider may again bill for up to 7 additional days of retainer for that regular staff member, beginning on Tuesday (July 14).

#### Calendar - Example 2

## **July 2020**

Sunday	Monday	Tuesday	Wednesday	Thursday	Friday	Saturday
	June 29 Direct/Telehealth Service Delivery	June 30 Retainer: Day 1	Retainer: Day 2	Retainer: Day 3	Retainer: Day 4	4
5	6 Retainer: Day 5	7 Retainer: Day 6	8 Retainer: Day 7	No retainer, because no new service encounter.	No retainer, because no new service encounter.	11
12	Direct/Telehealth Service Delivery	Retainer: Day 1	Retainer: Day 2	Retainer: Day 3	17 Retainer: Day 4	18
19	20 Retainer: Day 5	21 Retainer: Day 6	22 Retainer: Day 7	23 Direct/Telehealth Service Delivery	24 Retainer: Day 1	25
26	27 Retainer: Day 2	28 Retainer: Day 3	29 Retainer: Day 4	Retainer: Day 5	Retainer: Day 6	

## Additional Billing Guidance DXC Technology

#### Additional Billing Guidance: Provider Web Portal Navigational Manual

#### Provider Web Portal Navigational Manual

Georgia Medicaid Management Information System Fiscal Agent Services Project

Version 4.6

For all MMIS Web Portal billing processes, go to www.mmis.georgia.gov

Go to: Provider Information

Go to: Provider Manuals

Go to: Web Portal Navigational Manual for Providers

#### Provider Contact Center for Additional Billing Assistance

For additional billing assistance, please contact your DXC Provider Representative using the contact numbers below or by using the Contact Us form on the GAMMIS Website (www.mmis.georgia.gov)

#### Contact Us

Providers with web navigation or Georgia Medicaid questions may contact the Provider Contact Center using one of the methods below:

- · Fill out the Contact Us form
- Call the local number (770) 325-9600
- Call the toll-free number (800) 766-4456

#### Provider Representative Contact Assistance

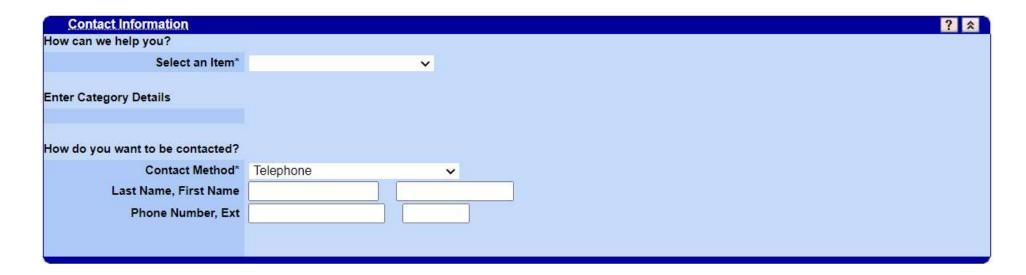
#### **Contact My Provider Rep Directly**

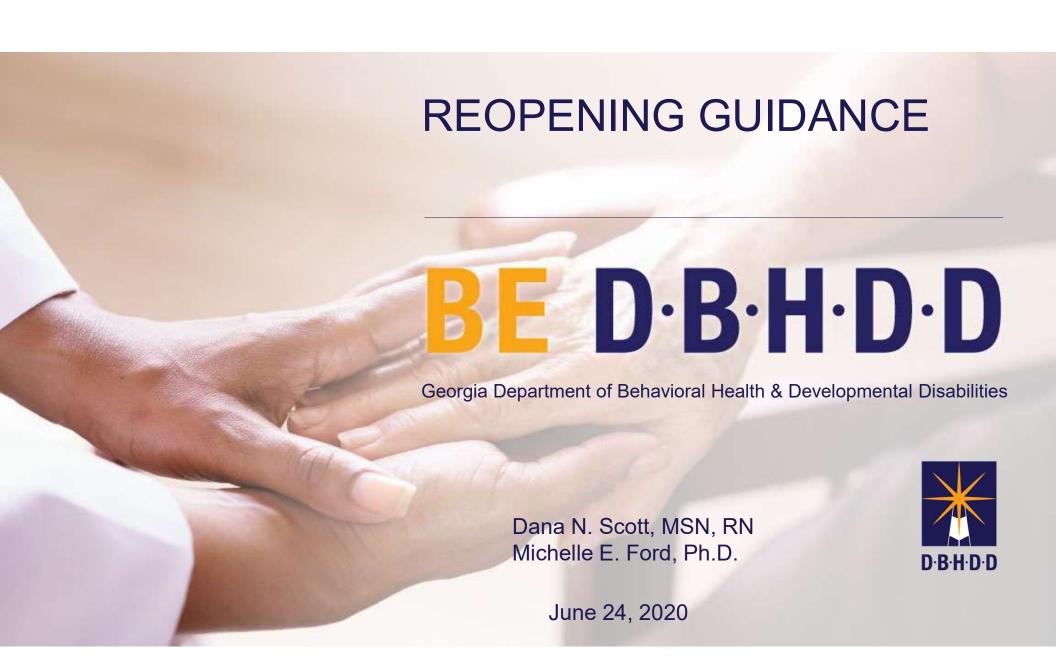
Login to the MMIS system with your username and password



#### Provider Representative Contact Assistance

#### **Contact My Provider Rep Directly**





## FIRST THINGS FIRST



# Elements of Provider Reopening Review

#### **PPE**

- Face Covering
- Gloves
- Gowns
- Miscellaneous (face shields)

## Procedures for cleaning and disinfection

- Hand hygiene
  - Sanitizer
  - Hand washing
- Facility
  - Hard Surfaces
  - Fabrics

#### Vehicles

- Hard surfaces
- Fabrics

#### Social Distancing Procedures

# Elements of Provider Reopening (continued)

#### **Screening Procedures**

#### Documented Protocol (including exclusionary criteria and protocols, i.e. HRC)

- Contains DPH/CDC elements
- Includes frequency of screening
- Internal communication procedures
- Tracing procedures
- Procedure for communication to individual/families/providers An exposure/positives

# Elements of Provider Reopening (continued)

### Statement of Training Procedures

- PPE
- Social Distancing procedures
- Infection Control Procedures
  - Staff
  - Individuals
  - Visitors

### Internal and external communication procedures

- Announcing reopening
- Day program schedule modifications
- Day program transportation procedures
- Staffing procedures or modification

Elements (continued)

Revision of policy

**Overall Numerical Achievement** 

## Responses to Survey

#### CDC GUIDANCE AND CONSIDERATIONS

Persons with I/DD and Behavioral Disorders may be at risk for serious illness:

https://www.cdc.gov/coronavirus/2019-ncov/need-extra-precautions/people-with-disabilities.html

- Person also has an underlying medical condition(s)
- Difficulty understanding information to follow and practice preventative measures (i.e. handwashing, wearing a face covering, social distancing)
- Inability to communicate when they are not feeling well or are experiencing symptoms of illness

#### CDC GUIDANCE AND CONSIDERATIONS

#### (content continued)

- Experience behavior challenges with changes in routine
- Wearing face coverings may be challenging/scary/uncomfortable for persons who have sensory, cognitive, and behavior disorders
- Cleaning and disinfecting can affect individual's with sensory or respiratory conditions

#### **ACTION STEPS**

#### PROVIDERS/CAREGIVERS/FAMILIES:

- ☐ Discuss the risk with the individual's healthcare provider for recommendations
- Work with the individual at home to determine his/her capacity to understand and practice preventative measures by:
  - Using Social Stories (examples on the DBHDD Website/Toolkit)
  - Modeling and Practicing daily sessions with individuals using preventative measures (make learning engaging and fun)
  - Use of verbal prompts/reminders, physical assistance, and supervision may be required for handwashing, use of hand sanitizer, keeping on a face covering, social distancing

#### WHAT IF A PERSON CANNOT RETURN TO SITE?

## Appendix K Amendment –Use of Telehealth Communications

If an Individual desires to return to site but is unable due to behaviors, document via **Human Rights Committee** steps taken and barriers that prevent on-site return

Continue work with Individual using social stories, modeling, **practice at home** (repetition of teaching to learning)







#### TEACHING, PRACTICING, MODELING PREVENTATIVE MEAURES

Use words at the level the individual can understand.

Give instructions 1 at a time.

Keep explanations simple.

Give the person time to process. Wait a few seconds before repeating.

Be Calm and Patient.



## https://www.cdc.gov/coronavirus/2019-ncov/community/organizations/cleaning-disinfection.html

#### Definitions

- *Community facilities* such as schools, daycare centers, and businesses comprise most non-healthcare settings that are visited by the general public outside of a household.
- Cleaning refers to the removal of dirt and impurities, including germs, from surfaces. Cleanin
  alone does not kill germs. But by removing the germs, it decreases their number and therefo
  any risk of spreading infection.
- *Disinfecting* works by using chemicals, for example EPA-registered disinfectants, to kill germs surfaces. This process does not necessarily clean dirty surfaces or remove germs. But killing germs remaining on a surface after cleaning further reduces any risk of spreading infection.

Cleaning and Disinfection After Persons Suspected/Confirmed to Have COVID-19 Have Been in the Facility

#### Timing and location of cleaning and disinfection of surfaces

- At a school, daycare center, office, or other facility that does not house people overnight:
  - Close off areas visited by the ill persons. Open outside doors and windows and use ventilating fans to increase air circulation in the area. Wait 24 hours or as long as practic before beginning cleaning and disinfection.

-es.html



