

HODAC 12 Month FY07 Annual Report July 2006 - June 2007

September 15, 2007

by



ANOVA Business Analysts



TABLE OF CONTENTS

METHODOLOGY & INTRODUCTION	2
DEMOGRAPHICS	
Demographics – State	3
Caller Usage – State & Regional	
Caller Usage – County	
Caller Usage – Monthly	
NEEDS	
Categorical Needs – State	9
Complete Listing of Needs – State	
Top 15 Needs - State	14
REGIONS	
Region 1	
Region 2	
Region 3	
Region 4	
Region 5	28
CATEGORIES	
Substance Abuse / Addiction	31
Mental Health	
Criminal / Legal Reporting	
Abuse / Neglect	
General Information / Inquires	
Medical / Health Inquires	46
SPECIFIC AREAS OF FOCUS	
Alcohol	
Crack	
Methamphetamines	
Prescription Drugs	58
Substance Abuse	61





METHODOLOGY & INTRODUCTION

A thorough and complete statistical analysis has been compiled, disseminated, and analyzed for the period of July 1, 2006 – June 30, 2007. This data has been compiled from actual calls received into the Helpline Georgia Call Center and logged into the database. Data was received in a 'raw' or untouched state where a series of statistical cleaning and repairing operations were performed. If pertinent data was missing from specific calls, that call was deleted from the entire database to allow for a relevant and pertinent database to analyze from. Type 1 and Type 2 statistical errors were avoided at all costs.

Data was received in two 'blocks' of six month intervals for FY07, spanning July 1, 2006 – December 31, 2006 and January 1, 2007 – June 30, 2007, with calls totaling 7,417 for the 1st six month period and 6,022 calls for the second six month period. The two six-month periods were then totaled for the entire year reporting period for a total of 13,439 calls. Each test performed was completed individually on each dataset so as not to risk tainting each of the datasets. Certain specific state, regional, and county information was deemed important to obtain from the datasets to compare. The information gleaned from these tests will create a situation where caller behaviors, habits, and utilizations can be determined. Seasonal behavior can be identified when comparing the datasets of each of the three years of reporting. This knowledge has great implications for further marketing of the Helpline Georgia program, as well as pinpointing important areas within the state and cultural sub-sects of society that may require specialized assistance.

All data, both tabular and graphical, was created by ANOVA Business Analysts, LLC for the purpose of analyzing the calls from FY07 for HODAC, Inc. Please contact ANOVA Business Analysts with any questions at the following:

Kristopher Robbins (478) 954-2262 krobbins@anovabusiness.com Jennifer Laster (478) 951-8814 jlaster@anovabusiness.com

Or visit our website at www.anovabusiness.com





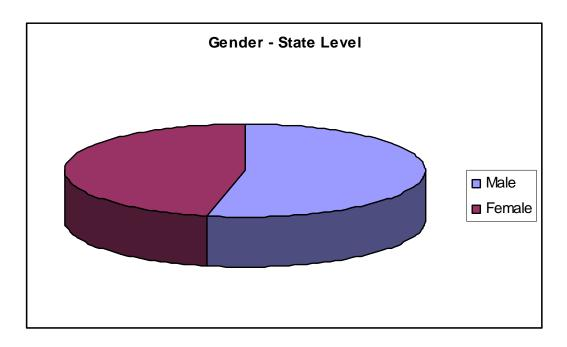
Demographics – State

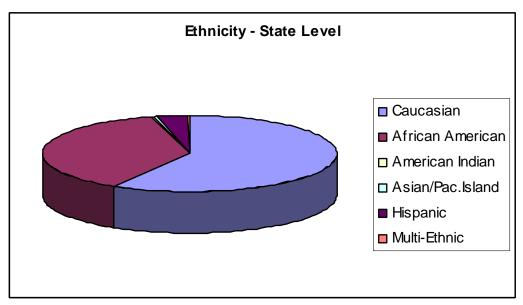
Calls by gender were relatively evening split with male callers making up 53.46% and female callers bringing in 46.54% of the total calls. According to the US Census, females make up 50.5% of the population in GA as of 2005. Breaking the callers into ethnicity shows that Caucasians were the majority of callers with 58.60% while African American callers were second overall with 37.27%. Again, according to the census, Caucasians made up 66.1% and African Americans 29.8% of the GA population as of 2005. The other ethnic groups made up the remaining 4.13% of total callers. Unemployed callers made up 62.95% of the total for the year with callers in full time employment calling in for roughly one quarter of the calls. The remaining employment status categories ranged from part time employment of 3.43% to 0.09% for veteran callers. The vast majority of callers were in the 19-59 age range making up 92.92% of calls.

<u>~</u>	Male	7184
	Female	6255
GENDER	TOTAL	13439
	Caucasian	7875
	African American	5009
	American Indian	28
	Asian/Pac.Island	58
ETHNICITY	Hispanic	436
Ш	Multi-Ethnic	33
	TOTAL	13439
	•	
	Employed full-time	3291
	Unemployed	8460
ns l	Student (not employed)	370
AT	Disabled	388
ST	Homemaker	135
Z	Illness	25
<u>Ш</u>	Maternity	20
ŏ	Retired	193
EMPLOYMENT STATUS	Employed part-time	461
	Temporary work	84
	Veteran	12
	TOTAL	13439
Ж	Birth-5	21
	6-18	493
AGE RANGE	19-59	12487
l a	60+	438
<	TOTAL	13439



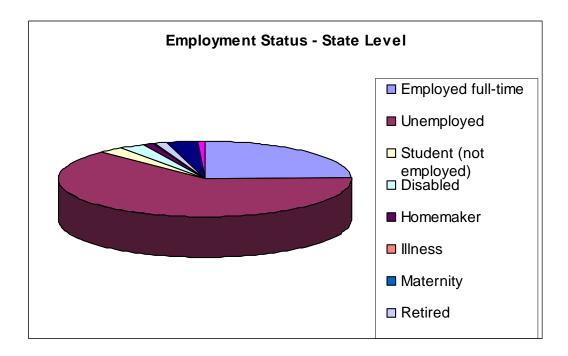


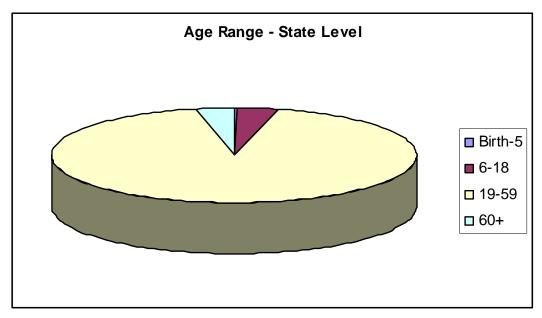












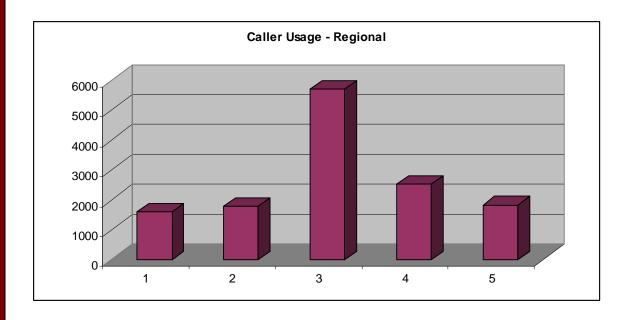




Caller Usage - State & Regional

The complete State Level calls for FY07 were 13439. Region 3 made up 42.37% with the other 4 regions relatively equal in their portion of total calls. The top counties in the state were Fulton with 18.02% of calls, Cobb with 5.74% and Gwinnett with 5.46% of totals. All three of these counties are in Region 3 and combine for roughly 30% of the calls for the entire state.

	TOTAL	13439
Œ	5	1828
REG	4	2527
GION	3	5694
7	2	1789
	1	1601







Caller Usage – County

	-
COUNTY	
Appling	22
Atkinson	9
Bacon	16
Baker	3
Baldwin	87
Banks	1
Barrow	82
Bartow	154
Ben Hill	39
Berrien	20
Bibb	609
Bleckley	20
Brantley	16
Brooks	10
Bryan	22
Bulloch	48
Burke	30
Butts	24
Calhoun	1
Camden	42
Candler	9
Carroll	190
Catoosa	28
Charlton	11
Chatham	431
Chattahoochee	1
Chattooga	14
Cherokee	183
Clarke	155
Clay	2
Clayton	403
Clinch	9
Cobb	771
Coffee	62
Colquitt	59
Columbia	32
Cook	24
Coweta	177
Crawford	8
	l

COUNTY	
Dawson	18
Decatur	56
Dekalb	576
Dodge	23
Dooly	11
Dougherty	218
Douglas	148
Early	10
Echols	0
Effingham	42
Elbert	26
Emanuel	28
Evans	10
Fanin	12
Fayette	90
Floyd	136
Forsyth	98
Franklin	35
Fulton	2422
Gilmer	15
Glascock	8
Glynn	112
Gordon	58
Grady	34
Greene	14
Gwinnett	734
Habersham	20
Hall	201
Hancock	13
Haralson	47
Harris	11
Hart	12
Heard	20
Henry	235
Houston	580
Irwin	4
Jackson	64
Jasper	22
Jeff Davis	18
Jefferson	31
Jenkins	1

COUNTI	
Johnson	7
Jones	14
Lamar	29
Lanier	4
Laurens	111
Lee	11
Liberty	28
Lincoln	1
Long	10
Lowndes	233
Lumpkin	21
Macon	25
Madison	23
Marion	7
McDuffie	32
McIntosh	28
Meriwether	41
Miller	11
Mitchell	13
Monroe	22
Montgomery	17
Morgan	32
Murray	18
Muscogee	327
Newton	103
Oconee	4
Oglethorpe	16
Paulding	104
Peach	67
Pickens	28
Pierce	16
Pike	8
Polk	60
Pulaski	17
Putnam	19
Quitman	3
Rabun	18
Randolph	7
Richmond	509
Rockdale	127
Schley	4

COUNTY

COUNTY	
Screven	11
Seminole	11
Spalding	138
Stephens	36
Stewart	8
Sumter	95
Talbot	8
Taliaferro	0
Tattnall	26
Taylor	10
Telfair	13
Terrell	5
Thomas	75
Tift	61
Toombs	65
Towns	7
Treutlen	25
Troup	128
Turner	13
Twiggs	4
Union	4
Upson	38
Walker	60
Walton	51
Ware	73
Warren	7
Washington	25
Wayne	42
Webster	0
Wheeler	10
White	19
Whitfield	77
Wilcox	4
Wilkes	5
Wilkinson	17
Worth	13

TOTAL



40

Crisp

Dade

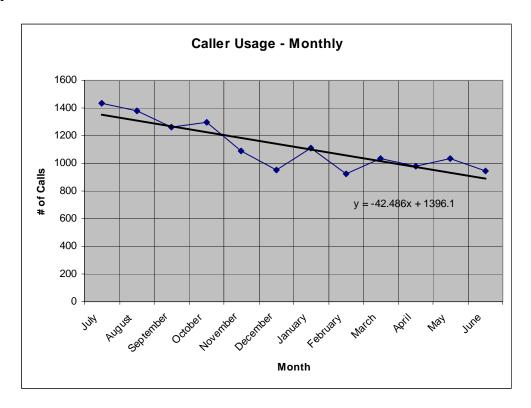


Caller Usage – Monthly

The year began in July, 2006 with the highest call volume and decreased steadily throughout the fiscal year. The only months that saw an increase in call volume over the previous month were October, January, March and May.

		%
Month	Calls	Change
July	1434	
August	1381	-3.84%
September	1265	-9.17%
October	1299	2.62%
November	1088	-19.39%
December	950	-14.53%
January	1107	14.18%
February	921	-20.20%
March	1033	10.84%
April	981	-5.30%
May	1033	5.03%
June	947	-9.08%

Caller usage over the complete fiscal year from July 2006, to June 2007 saw a 33.96% drop in total volume.



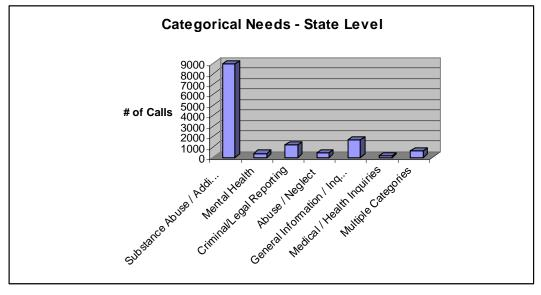




Categorical Needs – State

Substance Abuse / Addiction	8977
Mental Health	382
Criminal/Legal Reporting	1193
Abuse / Neglect	452
General Information / Inquiries	1639
Medical / Health Inquiries	145
Multiple Categories	651

TOTAL 13439







Complete Listing of Needs – State

Need

_
5
7
20
0
19
0
30
26
22
3
2
7
7
6
1
7
<u>'1</u>
0
0
7
0
4
1
4
5
'5
0
28
27
7
2
8
26
6
4
2
3
1
3
7
0
7

Need

Need	
Legislator Information	0
Murder/Homicide	9
Other Types of Crime	255
Physical Assault	66
Police/Sheriff/State Poli	0
Police/Sheriff/State Police	347
Probate Court	28
Probation/Parole	1
Rape/Sexual Assault	55
Request for Bullying Card	0
Request for Bullying Cards	3
Small Claims	2
Temporary Restraining Ord	0
Temporary Restraining	
Order	2
Victim Witness Services	188
411 Services Needed	226
Administrative	11
ADOPTION/FOSTER	
CARE	0
Adult Clothing	6
Adult Day Care	0
Adult Education	2
After School Care	0
Animal Adoption	0
Animal Control	1
Animal Rescue	1
Appliances	1
Assisted Living	1
Automobile/Boat Donation	0
Baby Clothing	2
Baby Furniture/Baby Items	0
Birth/Death Certificates	1
Burial/Funeral Assistance	4
Car Seats	2
Cards	32
CASE MANAGEMENT	32 0
CAGE MANAGEMENT	U
Cash Donation	0
Casino	20
Chambers of Commerce	1
Child Care Financial	
Assist.	3
Children's Clothing	4
CLOTHING	1

Need



Need



Clothing Donation Computer Classes Congregate Meals (Seniors etc) DAY CARE/CHILD CARE Diapers Dice Disabled/Medical Transport. Disaster Shelter Disaster, Natural or Man Discrimination Assistance Drivers Education EDUCATION Emergency Food/Pantries EMPLOYMENT English as 2nd Language (ESL) Environmental Protection Family Planning/Birth Control FINANCIAL ASSISTANCE & SUPPORT FOOD Food Stamps Formula/Baby Food Foster Care Furniture Furniture Donation GED General Assistance General Info. (Phone # On General Volunteer Opportu
Congregate Meals (Seniors etc) DAY CARE/CHILD CARE Diapers Dice Disabled/Medical Transport. Disaster Shelter Disaster, Natural or Man Discrimination Assistance Drivers Education EDUCATION Emergency Food/Pantries EMPLOYMENT English as 2nd Language (ESL) Environmental Protection Family Planning/Birth Control FINANCIAL ASSISTANCE & SUPPORT FOOD Food Stamps Formula/Baby Food Foster Care Furniture Furniture Donation GED General Assistance General Info. (Phone # On General Volunteer Opportu
DAY CARE/CHILD CARE Diapers Dice Disabled/Medical Transport. Disaster Shelter Disaster, Natural or Man Discrimination Assistance Drivers Education EDUCATION Emergency Food/Pantries EMPLOYMENT English as 2nd Language (ESL) Environmental Protection Family Planning/Birth Control FINANCIAL ASSISTANCE & SUPPORT FOOD Food Stamps Formula/Baby Food Foster Care Furniture Furniture Furniture Donation GED General Assistance General Info. (Phone # On General Volunteer Opportu
Diapers Dice Disabled/Medical Transport. Disaster Shelter Disaster, Natural or Man Discrimination Assistance Drivers Education EDUCATION Emergency Food/Pantries EMPLOYMENT English as 2nd Language (ESL) Environmental Protection Family Planning/Birth Control FINANCIAL ASSISTANCE & SUPPORT FOOD Food Stamps Formula/Baby Food Foster Care Furniture Furniture Donation GED General Assistance General Info. (Phone # On General Volunteer Opportu
Dice Disabled/Medical Transport. Disaster Shelter Disaster, Natural or Man Discrimination Assistance Drivers Education EDUCATION Emergency Food/Pantries EMPLOYMENT English as 2nd Language (ESL) Environmental Protection Family Planning/Birth Control FINANCIAL ASSISTANCE & SUPPORT FOOD Food Stamps Formula/Baby Food Foster Care Furniture Furniture Furniture Donation GED General Assistance General Info. (Phone # On General Volunteer Opportu
Disabled/Medical Transport. Disaster Shelter Disaster, Natural or Man Discrimination Assistance Drivers Education EDUCATION Emergency Food/Pantries EMPLOYMENT English as 2nd Language (ESL) Environmental Protection Family Planning/Birth Control FINANCIAL ASSISTANCE & SUPPORT FOOD Food Stamps Formula/Baby Food Foster Care Furniture Furniture Donation GED General Assistance General Info. (Phone # On General Volunteer Opportu
Disaster Shelter Disaster, Natural or Man Discrimination Assistance Drivers Education EDUCATION Emergency Food/Pantries EMPLOYMENT English as 2nd Language (ESL) Environmental Protection Family Planning/Birth Control FINANCIAL ASSISTANCE & SUPPORT FOOD Food Stamps Formula/Baby Food Foster Care Furniture Furniture Donation GED General Assistance General Info. (Phone # On General Volunteer Opportu
Disaster, Natural or Man Discrimination Assistance Drivers Education EDUCATION Emergency Food/Pantries EMPLOYMENT English as 2nd Language (ESL) Environmental Protection Family Planning/Birth Control FINANCIAL ASSISTANCE & SUPPORT FOOD Food Stamps Formula/Baby Food Foster Care Furniture Furniture Furniture Donation GED General Assistance General Info. (Phone # Only) General Volunteer Opportu
Discrimination Assistance Drivers Education EDUCATION Emergency Food/Pantries EMPLOYMENT English as 2nd Language (ESL) Environmental Protection Family Planning/Birth Control FINANCIAL ASSISTANCE & SUPPORT FOOD Food Stamps Formula/Baby Food Foster Care Furniture Furniture Furniture Donation GED General Assistance General Info. (Phone # On General Volunteer Opportu
Drivers Education EDUCATION Emergency Food/Pantries EMPLOYMENT English as 2nd Language (ESL) Environmental Protection Family Planning/Birth Control FINANCIAL ASSISTANCE & SUPPORT FOOD Food Stamps Formula/Baby Food Foster Care Furniture Furniture Donation GED General Assistance General Info. (Phone # On General Volunteer Opportu
EDUCATION Emergency Food/Pantries EMPLOYMENT English as 2nd Language (ESL) Environmental Protection Family Planning/Birth Control FINANCIAL ASSISTANCE & SUPPORT FOOD Food Stamps Formula/Baby Food Foster Care Furniture Furniture Donation GED General Assistance General Info. (Phone # On General Volunteer Opportu
Emergency Food/Pantries EMPLOYMENT English as 2nd Language (ESL) Environmental Protection Family Planning/Birth Control FINANCIAL ASSISTANCE & SUPPORT FOOD Food Stamps Formula/Baby Food Foster Care Furniture Furniture Donation GED General Assistance General Info. (Phone # Only) General Volunteer Opportu
EMPLOYMENT English as 2nd Language (ESL) Environmental Protection Family Planning/Birth Control FINANCIAL ASSISTANCE & SUPPORT FOOD Food Stamps Formula/Baby Food Foster Care Furniture Furniture Donation GED General Assistance General Info. (Phone # On General Volunteer Opportu
English as 2nd Language (ESL) Environmental Protection Family Planning/Birth Control FINANCIAL ASSISTANCE & SUPPORT FOOD Food Stamps Formula/Baby Food Foster Care Furniture Furniture Donation GED General Assistance General Info. (Phone # On General Volunteer Opportu
Environmental Protection Family Planning/Birth Control FINANCIAL ASSISTANCE & SUPPORT FOOD Food Stamps Formula/Baby Food Foster Care Furniture Furniture Furniture Donation GED General Assistance General Info. (Phone # On General Volunteer Opportu
Family Planning/Birth Control FINANCIAL ASSISTANCE & SUPPORT FOOD Food Stamps Formula/Baby Food Foster Care Furniture Furniture Furniture Donation GED General Assistance General Info. (Phone # On General Volunteer Opportu
FINANCIAL ASSISTANCE & SUPPORT FOOD Food Stamps Formula/Baby Food Foster Care Furniture Furniture Furniture Donation GED General Assistance General Info. (Phone # On General Volunteer Opportu
SUPPORT FOOD Food Stamps Formula/Baby Food Foster Care Furniture Furniture Donation GED General Assistance General Info. (Phone # On General Volunteer Opportu
FOOD Food Stamps Formula/Baby Food Foster Care Furniture Furniture Donation GED General Assistance General Info. (Phone # On General Volunteer Opportu
Food Stamps Formula/Baby Food Foster Care Furniture Furniture Donation GED General Assistance General Info. (Phone # On General Volunteer Opportu
Formula/Baby Food Foster Care Furniture Furniture Donation GED General Assistance General Info. (Phone # On General Volunteer Opportu
Foster Care Furniture Furniture Donation GED General Assistance General Info. (Phone # On General Volunteer Opportu
Furniture Furniture Donation GED General Assistance General Info. (Phone # On General Info. (Phone # Only) General Volunteer Opportu
Furniture Donation GED General Assistance General Info. (Phone # On General Info. (Phone # Only) General Volunteer Opportu
GED General Assistance General Info. (Phone # On General Info. (Phone # Only) General Volunteer Opportu
General Assistance General Info. (Phone # On General Info. (Phone # Only) General Volunteer Opportu
General Info. (Phone # On General Info. (Phone # Only) General Volunteer Opportu
General Info. (Phone # Only) 56 General Volunteer Opportu
General Volunteer Opportu
General Volunteer Opportunity
GOVERNMENT INFORMATION
Government Information Li
Government Information Lines
Govmt. Surplus Commodities
Commission Commission
Guardianship
Halfway House
HANDICAPS
Holiday Food
Holiday Gifts/Toys

Homebuyer Services	1
Horse/Dog Racing	7
Hospice Care	0
Household Goods	0
Household Items Donation	1
HOUSING	8
Housing Counseling	2
Housing Search Assistance	25
Identification Info./Assi	0
Identification Info./Assist.	7
Info. on Business/Industry	1
INFORMATION	6
Job Safety	1
Job Search/Placement	30
Job Training	3
Landlord/Tenant	11
Licensing, Business/Profe	0
Licensing,	
Business/Profession	3
Literacy	1
Long Distance Transportat	0
Long Distance Transportation	25
Long-Term Case	
Management	1
LOTTERY GAMES	173
Mass Transit/Public Trans Mass Transit/Public	0
Transport.	4
Maternity Clothing	0
Maternity Housing	3
Meals on Wheels	0
Missing Persons	2
Money Mgmt./Budget	
Counsel.	3
Mortgage Assistance	12
Non-Emergency Food	15
Nonprofit Corp. Development	1
Nutrition Education/Couns	0
Nutrition	
Education/Counseling	1
3	_
Other Donations	6
	6 0
Other Donations	
Other Donations Other Financial Assistanc	0 90
Other Donations Other Financial Assistanc Other Financial Assistance	0

Need

PUBLIC ASSISTANCE	0
Rent Assistance	99

Need

HIV/AIDS Testing/Treatmen	0
HIV/AIDS Testing/Treatment	31



ANOVA Business Analysts



	ĺ
Rental Housing	17
Retirement Homes/Communities	0
Sanitation	1
School Supplies	0
Senior Centers	0
Senior Transportation Services	3
Small Business Development	1
Social Security/SSI	2
Soup Kitchens	1
Special Educ. Support/Advocacy	6
Sports Betting	25
Subsidized Housing	24
Subsidized Insurance	0
Summer Programs	0
TANF	3
Tax Forms/Information	2
TEST CALLS	0
Transitional Case Management	0
Transitional Housing	11
TRANSLATION/INTERPRETING	2
TRANSPORTATION	2
Unemployment Insurance	1
Utility, Electric	154
Utility, Gas	37
Utility, Telephone	2
Utility, Unspecified	60
Utility, Water	14
Video Poker/Slots	89
Vocational Rehabilitation	1
Vocational/Technical Educ	0
Abortion	1
Alzheimer's Disease	1
Child Care Information	10
CPR/First Aid Instruction	2
Dental Care/Screening	12
HEALTH/MEDICAL	1
Health-Related Support Gr	0
Health-Related Support Groups	5
Hearing Screening/Hearing Aids	2

HOME & SPECIALIZED HEALTH Home Health Aide/Companion Immunizations/Vaccination	0 2 0
Immunizations/Vaccination	0
	-
Immunizations/Vaccinations	0
Insurance Info./Counselin	0
Insurance Info./Counseling	3
Medicaid	8
Medical Alert Devices	2
Medical Bill Payment Assi	0
Medical Bill Payment Assist.	20
Medical Care/Treatment	27
Medical Equipment/Supplie	0
Medical Equipment/Supplies	3
Medical Services	14
Medical Transportation	9
Medical/Health Informatio	0
Medical/Health Information	17
Medicare	1
Nursing Homes	0
Physician Referral	1
Physical Handicap	1
Poison Control	0
Prenatal Care	2
Primary Care	0
Sex Education/Pregnancy Prev.	1
Sexually Transmitted Dise	0
Sexually Transmitted Diseases	9
Vision Screening/Glasses	6
Visual Impairment/Blindness	0
ACTIVE CALLER	0
Anger Management Classes	25
Couples/Marriage Counseli	0
Couples/Marriage Counseling	8
Crisis Counseling	52
CRISIS LINE/I&R OTHER CIT	0
CRISIS LINE/I&R OTHER CITIES	223
Development Disability	0
Divorce Assistance	7
Divorce Counseling	2





Need

Need	
Emotional Supprt/Mental H	0
Emotional Supprt/Mental	
Health	13
Family Counseling	21
Helpline Counseling	8
Individual Counseling	116
Information About Suicide	6
Inpatient Mental Health	40
MENTAL HEALTH	14
Mental Health Day Treatme	0
Mental Health Day Treatment	17
Mental Health Evaluation	64
Mental Health Information	22
Mental Illness	61
Other Support Groups	35
Parent Groups	1
Parenting Skills	4
Personal Crisis/Mental Health	1
SUICIDE	1
Suicide Survivors	0
Suicide, Level 1 (Threat)	11
Suicide, Level 2 (With Plan)	1
Suicide, Level 3 (In Prog	0
SUPPORT GROUPS	9
12 Step Programs	704
Alcohol	2313
Alcohol Abuse/Addiction	475
Assessment	134
Cocaine	1544
Crack	3224
Drug Abuse/Addiction	220
Drug Selling	52
Drug Testing	88
DUI	26
Ecstacy	77
Gambler's Anonymous	89
GAMBLING ADDICTION	15
Heroin	156
Inhalants	7
LSD	4
Marijuana	889
Methamphetamines	1086
	. 555

Need

OTC Drugs	9
Other Opiates	264
PCP	3
Prescription Assistance	20
Prescription Drugs	723
Speed	5
Steroids	3
SUBSTANCE ABUSE	37
Substance Abuse Info/Mate	0
Substance Abuse	
Info/Materials	150
Substance Abuse Preventio	0
Substance Abuse Prevention	184
Substance Abuse Treatment	7702
Tobacco Products	6

TOTAL **25551**





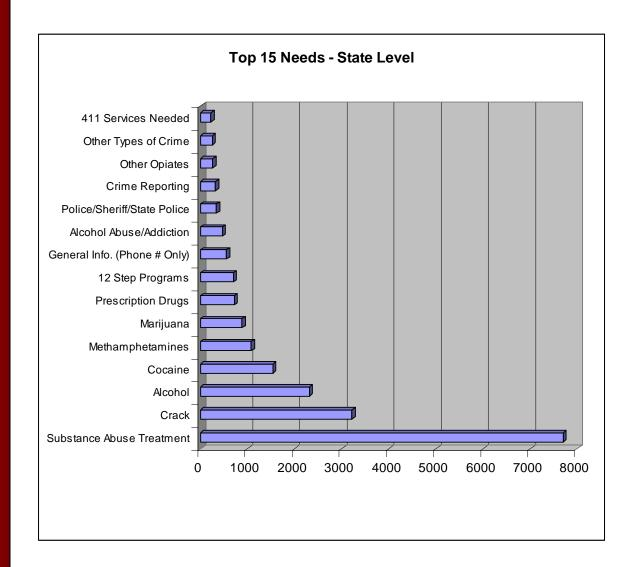
Top 15 Needs - State

Below is a listing for the top 25 needs or reasons for calling the helpline and a graphical view of the top 15 of these needs. Totaling all needs yields a volume of 25,551 needs that the 13,419 callers had. These values contain a caveat that callers can and do call in for multiple needs. The top five needs combine to 62.11% and the top 15 needs combine for 80.78% of the total needs of all callers. Including all needs up the top 25 brings the amount to 87.73%.

	Need	
1	Substance Abuse Treatment	7702
2	Crack	3224
3	Alcohol	2313
4	Cocaine	1544
5	Methamphetamines	1086
6	Marijuana	889
7	Prescription Drugs	723
8	12 Step Programs	704
9	General Info. (Phone # Only)	562
10	Alcohol Abuse/Addiction	475
11	Police/Sheriff/State Police	347
12	Crime Reporting	326
13	Other Opiates	264
14	Other Types of Crime	255
15	411 Services Needed	226
16	CRISIS LINE/I&R OTHER CITIES	223
17	Drug Abuse/Addiction	220
18	Victim Witness Services	188
19	Substance Abuse Prevention	184
20	LOTTERY GAMES	173
21	Individual Shelter	171
22	Domestic Violence	157
23	Heroin	156
24	Utility, Electric	154
25	Substance Abuse Info/Materials	150
	TOTAL	22416











Region 1



Region 1 encompasses the northern part of the state as well as the western portion of Georgia through to Middle Georgia. Several suburban and 'bed and breakfast' communities exist within this region, servicing Atlanta, as well as several highly rural and remote areas of the state. Region 1 accounts for 11.91% of the total calls.

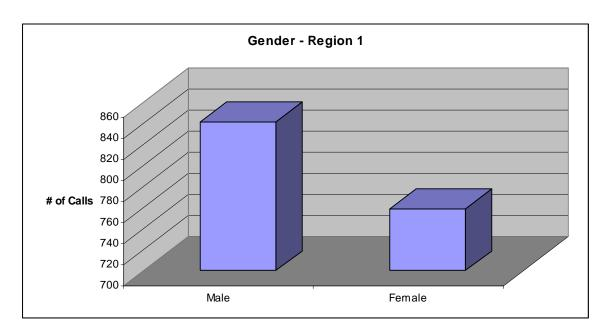
I.R	Male	842
IDE	Female	759
GENI	TOTAL	1601

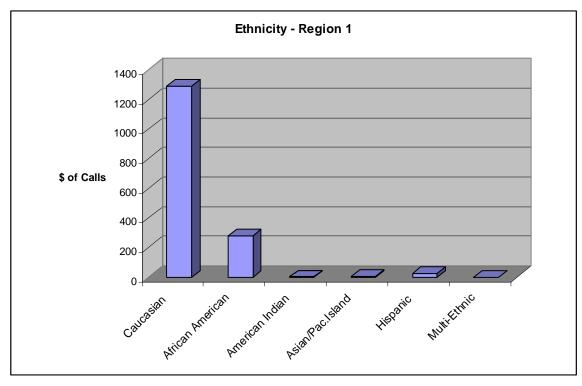
	Caucasian	1292
_	African American	279
ICITY	American Indian	1
	Asian/Pac.Island	3
ETHN	Hispanic	26
ш	Multi-Ethnic	0
	TOTAL	1601

	Employed full-time	352
	Unemployed	1048
Sn	Student (not employed)	50
STATUS	Disabled	42
ST	Homemaker	21
Ę	Illness	3
EMPLOYMENT	Maternity	3
	Retired	25
	Employed part-time	44
E	Temporary work	11
	Veteran	2
	TOTAL	1601



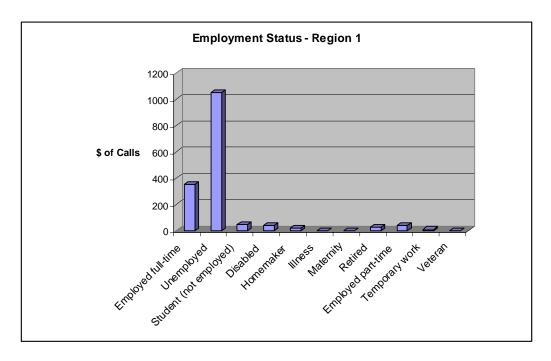
Щ	Birth-5	2
RANGE	6-18	63
	19-59	1483
AGE	60+	53
Ă	TOTAL	1601

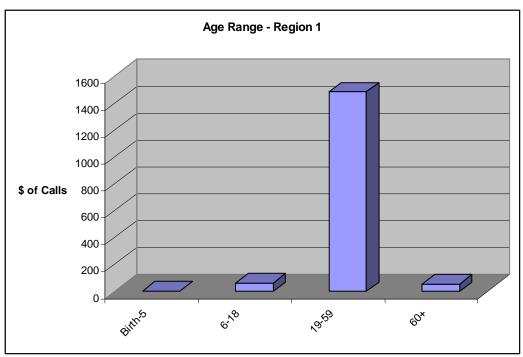
















Region 2



Region 2 encompasses the northern portion of the state of Georgia, to the Tennessee border to the north and Pacific Ocean to the east. The area includes several urban areas, including the Athens, Augusta and western portion of the greater suburban Atlanta area. Region 2 accounts for 13.31% of total calls.

<u>8</u>	Male	1045
	Female	744
GENDER	TOTAL	1789
	Caucasian	1222
ETHNICITY	African American	522
	American Indian	4
	Asian/Pac.Island	7
[Hispanic	32
	Multi-Ethnic	2

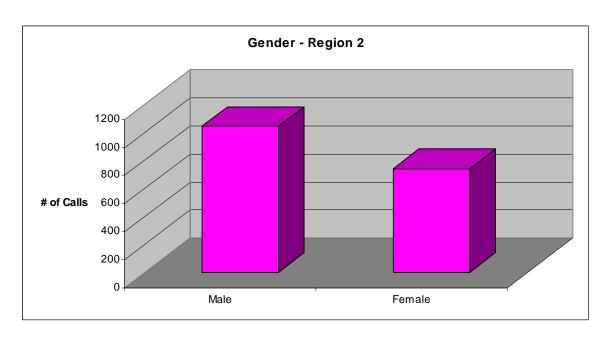
1789

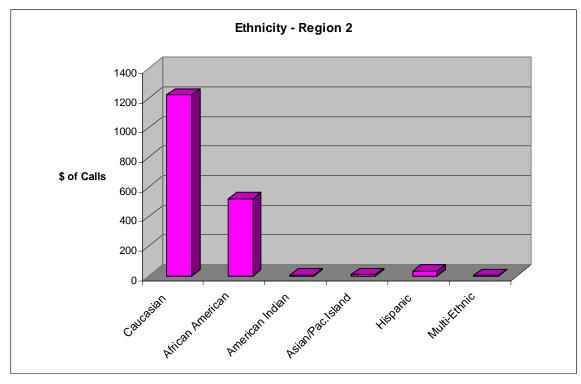
TOTAL

	Employed full-time	381
Sn	Unemployed	1177
	Student (not employed)	59
STATUS	Disabled	43
ST	Homemaker	16
Z	Illness	4
Ξ	Maternity	3
ο	Retired	29
EMPLOYMENT	Employed part-time	65
E	Temporary work	10
	Veteran	2
	TOTAL	1789



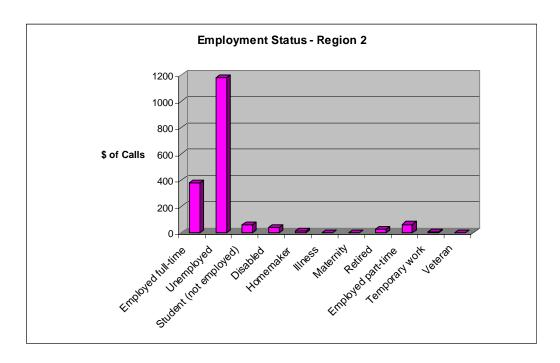
Щ	Birth-5	3
RANGE	6-18	76
	19-59	1649
AGE	60+	61
ĕ	TOTAL	1789

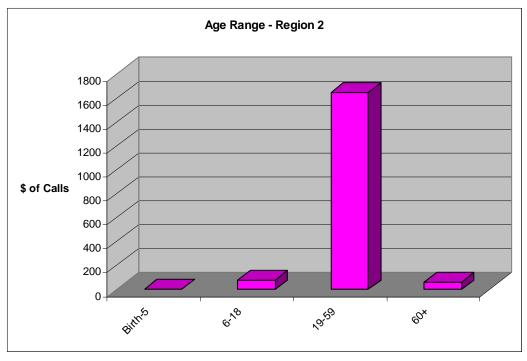
















Region 3



Region 3 encompasses what is considered to be the Greater Metropolitan area of Atlanta. Atlanta, Buckhead, Woodstock, Marietta, Decatur, Alpharetta, Jonesboro, and Griffin are just a few of the urban centers that make up this region.

Being the most populous area, this region typically logs the most calls into Helpline Georgia on a consistent basis and accounts for 42.37% this FY.

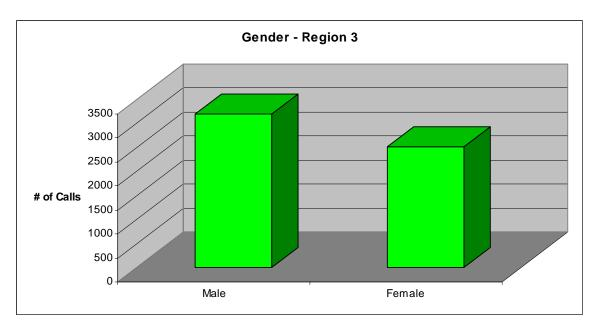
£	Male	3191
DE	Female	2503
GENI		
	TOTAL	5694

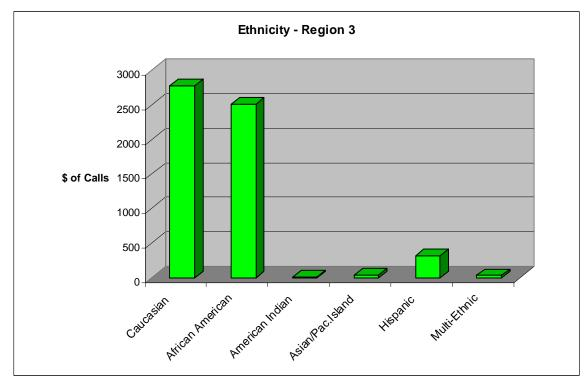
	Caucasian	2781
_	African American	2518
Ĺ	American Indian	10
ETHNICITY	Asian/Pac.Island	35
표	Hispanic	321
ш	Multi-Ethnic	29
	TOTAL	5694

	Employed full-time	1592
SD	Unemployed	3430
	Student (not employed)	159
STATUS	Disabled	133
	Homemaker	43
Z	Illness	10
B B	Maternity	7
\ \	Retired	67
EMPLOYMENT	Employed part-time	210
EN	Temporary work	39
	Veteran	4
	TOTAL	5694



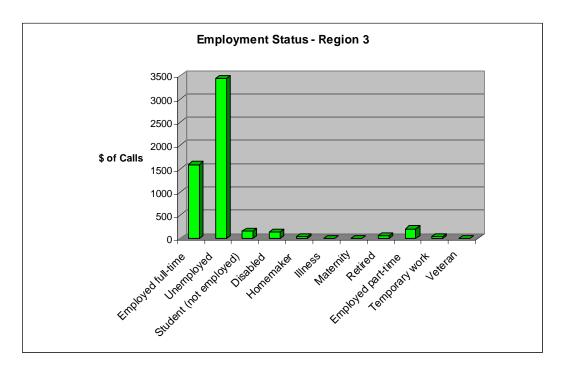
Ë	Birth-5	11
NG	6-18	205
RAI	19-59	5328
GE	60+	150
Ă	TOTAL	5694

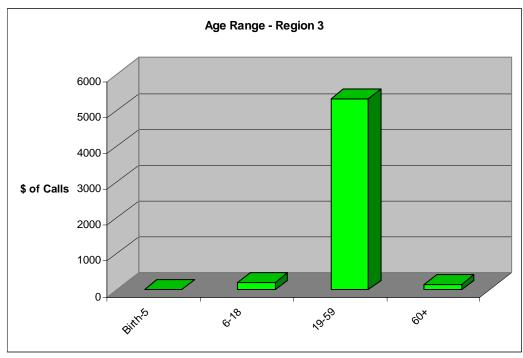
















Region 4



Region 4 is made up of the Middle Georgia area as well as the western part of the state. A great portion of this region is largely considered rural, although there are larger centers such as Warner Robins, Columbus, Forsyth, Albany, Americus, and Macon. Region 4 accounts for 18.80% of calls.

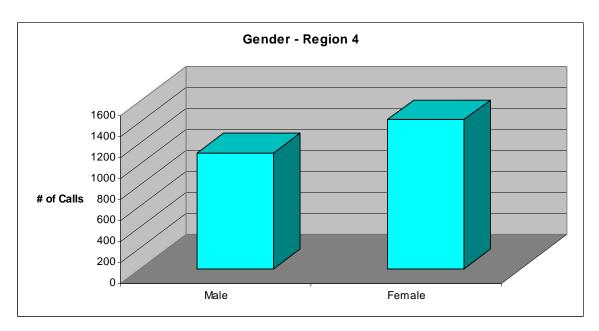
.R	Male	1106
IDE	Female	1421
GENI	TOTAL	2527

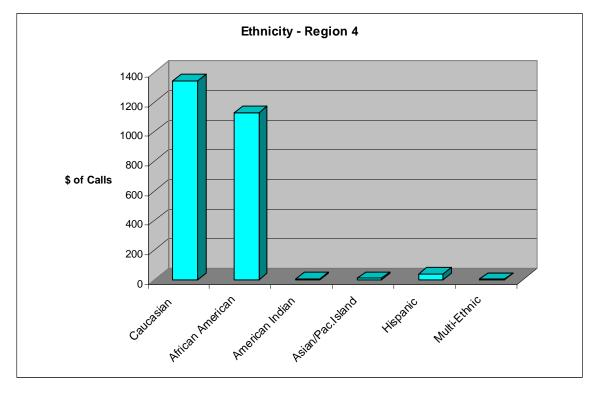
>	Caucasian	1344
	African American	1129
Ė	American Indian	5
HNICI	Asian/Pac.Island	9
ᇤ	Hispanic	39
ш	Multi-Ethnic	1
	TOTAL	2527

	Employed full-time	566
	Unemployed	1587
Sn	Student (not employed)	60
STATUS	Disabled	106
ST	Homemaker	42
Ę	Illness	6
Ξ	Maternity	6
O	Retired	48
EMPLOYMENT	Employed part-time	91
≥	Temporary work	12
	Veteran	3
	TOTAL	2527



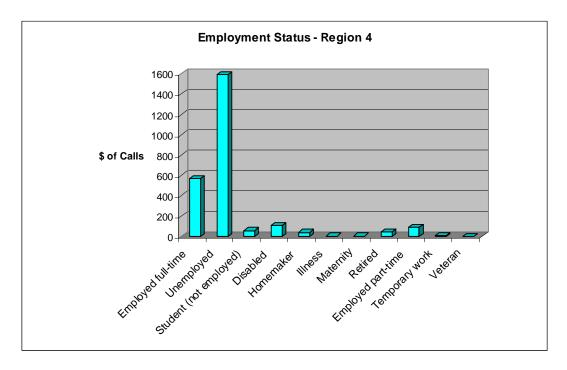
Щ	Birth-5	2
RANGE	6-18	87
R A	19-59	2317
AGE	60+	121
ĕ	TOTAL	2527

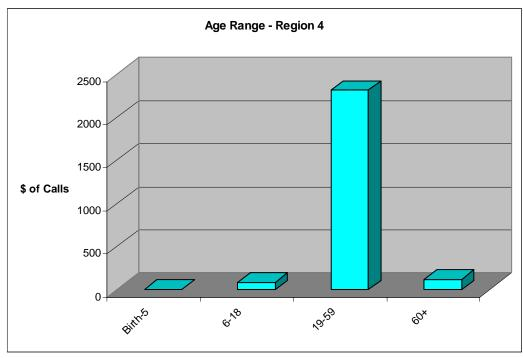
















Region 5



Region 5 is made up of the eastern central and southern most portion of Georgia. There are many rural counties as well as a good portion of the coastal region of Georgia. Some of the more urban centers falling within this region include Tifton, Valdosta, Douglas, Brunswick, St. Simons, Savannah, and Dublin. There is an interesting mix of the very poor, ethnic sector of society, as well as the extremely affluent, particularly among the coastal region. Region 5 accounted for 13.60% of calls.

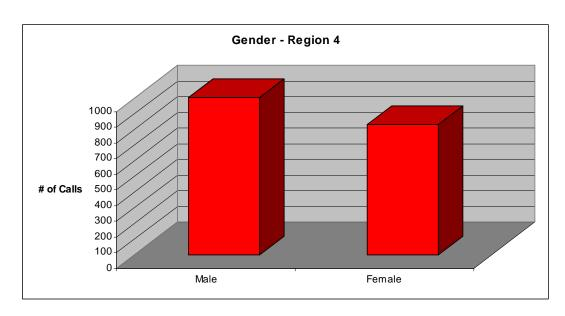
R	Male	1000
IDE	Female	828
GENI	TOTAL	1828

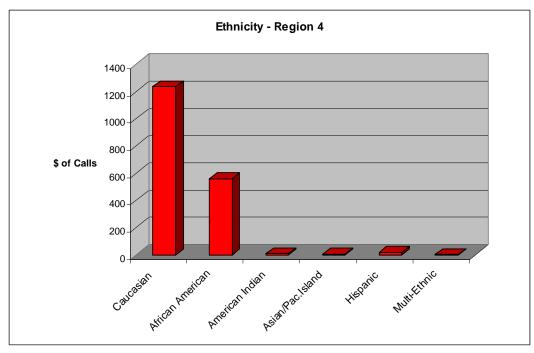
ETHNICITY	Caucasian	1236
	African American	561
	American Indian	8
	Asian/Pac.Island	4
	Hispanic	18
	Multi-Ethnic	1
	TOTAL	1828

	Employed full-time	400
SU	Unemployed	1218
	Student (not employed)	42
STATUS	Disabled	64
ST	Homemaker	13
EMPLOYMENT	Illness	2
	Maternity	1
	Retired	24
	Employed part-time	51
	Temporary work	12
	Veteran	1
	TOTAL	1828



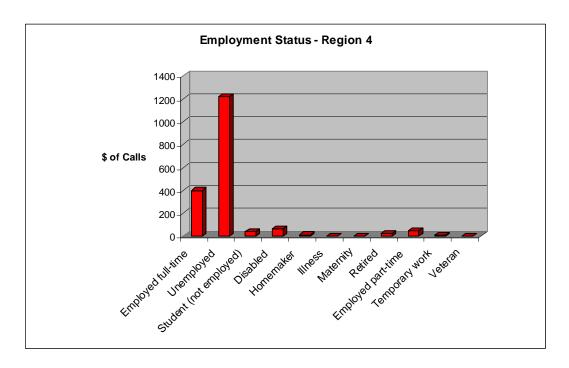
Щ	Birth-5	3
RANGE	6-18	62
	19-59	1710
AGE	60+	53
Ă	TOTAL	1828

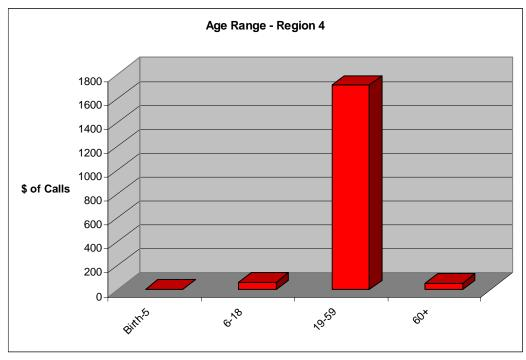
















Substance Abuse / Addiction

The category of Substance Abuse and Addiction accounted for 66.80% of the total calls this FY. The gender split leans heavily to Male with 62.44% of the calls. Ethnicity ranks highest with Caucasian callers at 61.57% and the unemployed at 69.73%. Breaking the calls for this category into regions, the distribution is almost identical as the distribution of all calls for the state.

ER	Male	5605
	Female	3372
GEN	TOTAL	8977

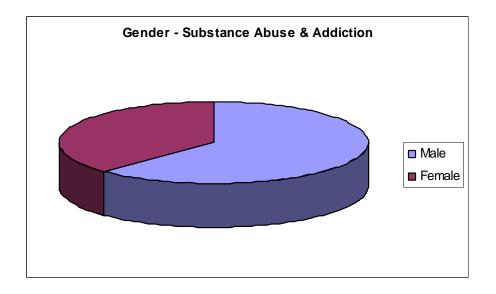
ETHNICITY	Caucasian	5527
	African American	3101
	American Indian	19
	Asian/Pac.Island	28
	Hispanic	294
	Multi-Ethnic	8
	TOTAL	8977

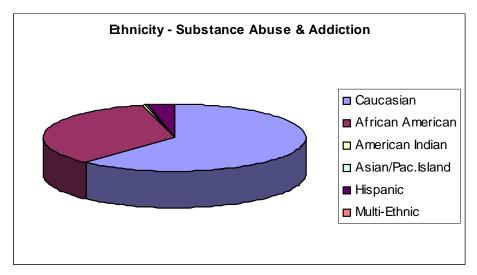
	Employed full-time	1919
STATUS	Unemployed	6260
	Student (not employed)	191
	Disabled	177
	Homemaker	28
EMPLOYMENT	Illness	6
	Maternity	3
	Retired	33
	Employed part-time	290
	Temporary work	65
	Veteran	5
	TOTAL	8977

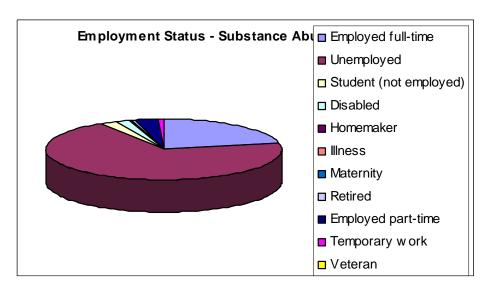
Ш	Birth-5	0
AGE RANGE	6-18	280
	19-59	8598
	60+	99
	TOTAL	8977



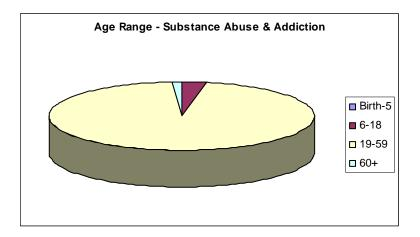




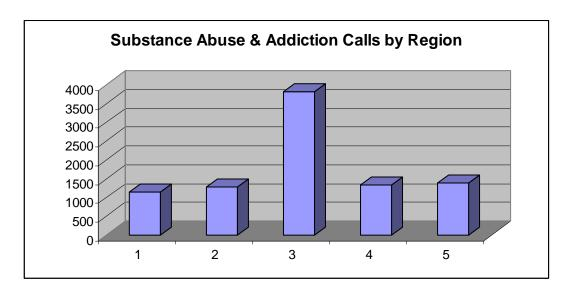








Region	# of Calls
1	1159
2	1290
3	3803
4	1345
5	1380
TOTAL	8977







Mental Health

The category of Mental Health accounted for only 2.84% of the total calls this FY. The gender split diverges from most of the other categories and leans heavily to Female with 59.95% of the calls. Ethnicity ranks highest with Caucasian callers at 60.47% and the unemployed at 48.43%.

153

Male

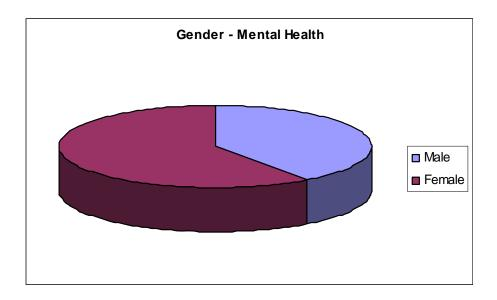
]	Female	229
GEND	TOTAL	382
	Caucasian	231
_	African American	134
Ė	American Indian	1
ETHNICITY	Asian/Pac.Island	4
	Hispanic	9
	Multi-Ethnic	3
	TOTAL	382
Sn	Employed full-time	98
	Unemployed	185
	Student (not employed)	41

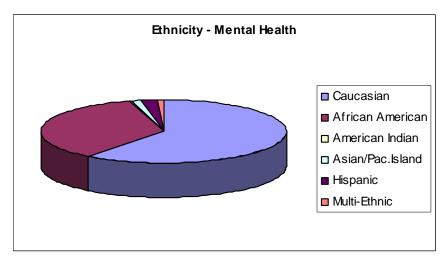
	Unemployed	185
SN	Student (not employed)	41
STATUS	Disabled	25
ST	Homemaker	3
Ę	Illness	3
ME	Maternity	1
ο	Retired	10
EMPLOYMENT	Employed part-time	14
E	Temporary work	2
	Veteran	0
	TOTAL	382
	<u> </u>	•

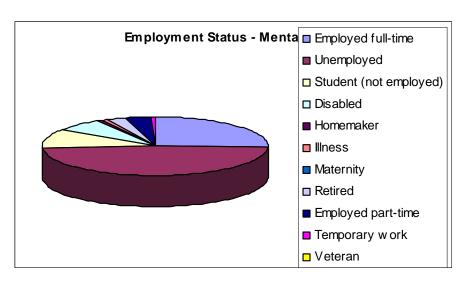
Щ	Birth-5	2
RANGE	6-18	51
	19-59	315
AGE	60+	14
Ă	TOTAL	382





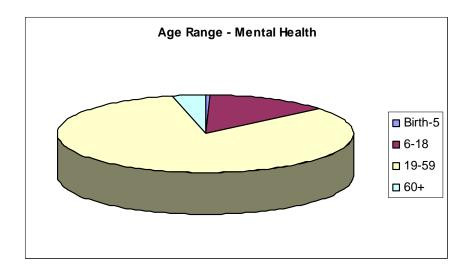
















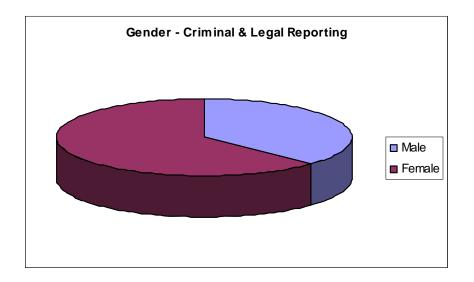
Criminal / Legal Reporting

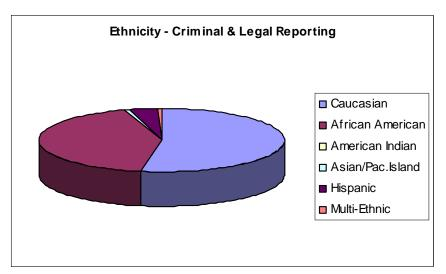
The category of Criminal & Legal Reporting accounted for only 8.88% of the total calls this FY. The gender split diverges from most of the other categories and leans heavily to Female with 62.70% of the calls. Ethnicity ranks highest with Caucasian callers at 52.81%. Differing from the other categories, employment status shows those callers that are employed full time rank higher than the unemployed with 43.42% to 35.04% respectively.

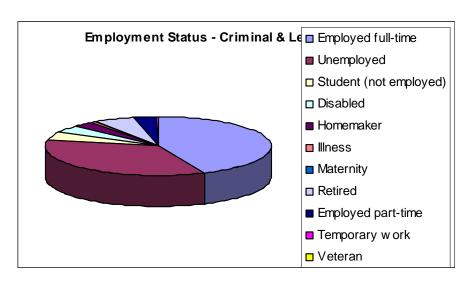
ĸ	Male	445
IDE	Female	748
GENDER	TOTAL	1193
	Caucasian	630
	African American	502
<u></u>	American Indian	1
ETHNICITY		
l I	Asian/Pac.Island	9
	Hispanic	43
	Multi-Ethnic	8
	TOTAL	1193
	Employed full-time	518
		418
တ	Unemployed Student (not employed)	53
JT.	Disabled	48
TA	Homemaker	37
5	Illness	5
	Maternity	4
N.Y.	Retired	68
EMPLOYMENT STATUS	Employed part-time	40
I W	Temporary work	2
	Veteran	0
	TOTAL	1193
<u> </u>	101/12	1100
ш	Birth-5	5
NG	6-18	56
AGE RANGE	19-59	1015
) E	60+	117
A6	TOTAL	1193





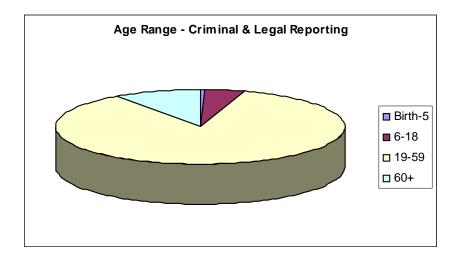
















Abuse / Neglect

The category of Abuse and Neglect accounted for only 8.88% of the total calls this FY. The gender split diverges from most of the other categories and leans heavily to Female with 76.77% of the calls. Ethnicity ranks highest with Caucasian callers at 55.31%. Employment status shows those callers that are unemployed make up 61.28% of the callers.

ER	Male	105
	Female	347
GENI	TOTAL	452
		_

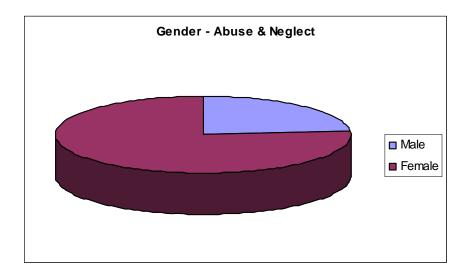
	Caucasian	250
_	African American	186
Ė	American Indian	1
ETHNICITY	Asian/Pac.Island	2
E	Hispanic	12
ш	Multi-Ethnic	1
	TOTAL	452

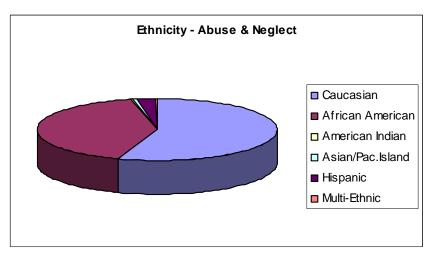
	Employed full-time	82
	Unemployed	277
Sn	Student (not employed)	30
STATUS	Disabled	17
	Homemaker	15
EMPLOYMENT	Illness	1
₩	Maternity	4
 	Retired	5
ᇫ	Employed part-time	19
E	Temporary work	1
	Veteran	1
	TOTAL	452

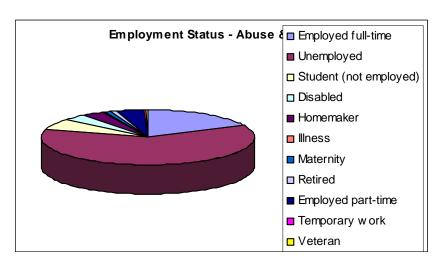
Щ	Birth-5	6
RANGE	6-18	37
	19-59	391
AGE	60+	18
Ă	TOTAL	452





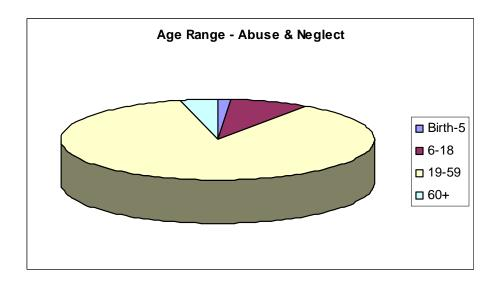














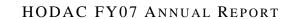


General Information / Inquires

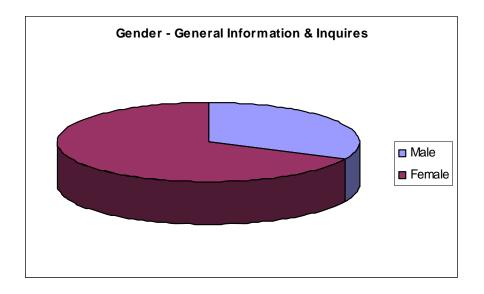
The category of General Information & Inquires accounted for 12.20% of the total calls this FY. The gender split diverges from most of the other categories and leans heavily to Female with 68.03% of the calls. Differing from other categories, Caucasian and African American callers were almost identical making up 48.20% and 47.83% of the calls respectively. Employment status shows those callers that are unemployed make up 56.19% of the callers.

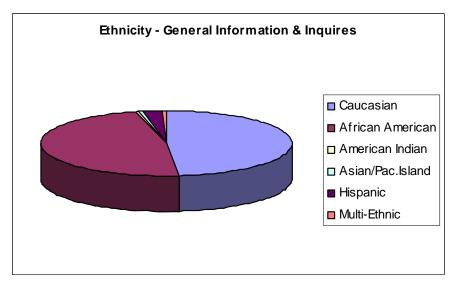
ĸ	Male	524
	Female	1115
GENDER	TOTAL	1639
	Caucasian	790
	African American	784
<u>`</u>	American Indian	4
	Asian/Pac.Island	9
ETHNICITY	Hispanic	45
Ш	Multi-Ethnic	7
	TOTAL	1639
	!	
	Employed full-time	450
	Unemployed	921
Sn	Student (not employed)	23
AT	Disabled	80
ST	Homemaker	30
EMPLOYMENT STATUS	Illness	3
Σ	Maternity	3
ŏ	Retired	50
<u> </u>	Employed part-time	66
	Temporary work	10
	Veteran	3
	TOTAL	1639
Ä	Birth-5	6
AGE RANGE	6-18	28
	19-59	1463
l Q	60+	142
∢	TOTAL	1639

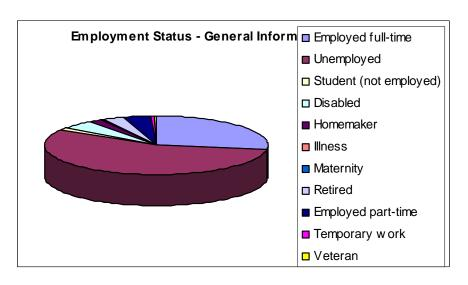






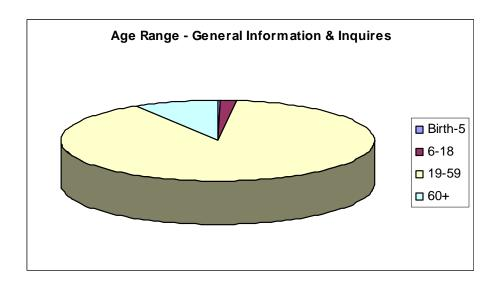
















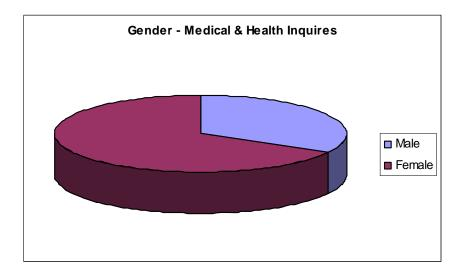
Medical / Health Inquires

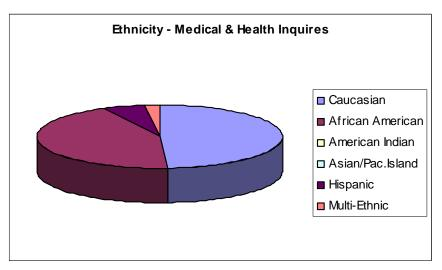
The category of Medical & Health Inquires accounted for 12.20% of the total calls this FY. The gender split diverges from the larger categories and leans heavily to Female with 66.90% of the calls. Differing from other categories, Caucasian and African American callers were roughly equivalent making up 48.97% and 43.45% of the calls respectively. Of note in the Ethnicity breakdown is that Hispanic callers make up 5.52% where they make up only 2-3% in the other categories. Employment status shows those callers that are unemployed make up 49.66% of the callers.

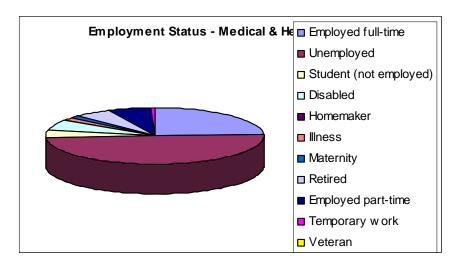
		T	
8	Male	48	
	Female	97	
GENDER	TOTAL	145	
	Caucasian	71	
	African American	63	
	American Indian	0	
ETHNICITY	Asian/Pac.Island	0	
臣	Hispanic	8	
ш	Multi-Ethnic	3	
	TOTAL	145	
L	1		
	Employed full-time	35	
	Unemployed	72	
SU	Student (not employed)	7	
ΑT	Disabled	8	
ST	Homemaker	1	
Ę	Illness	2	
ME	Maternity	2	
οY	Retired	8	
EMPLOYMENT STATUS	Employed part-time	9	
E	Temporary work	1	
	Veteran	0	
	TOTAL	145	
Щ	Birth-5	0	
N	6-18	7	
AGE RANGE	19-59	121	
GE	60+	17	
▼	TOTAL	145	





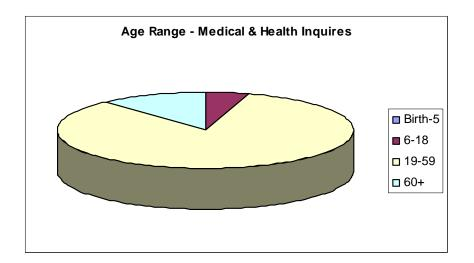
















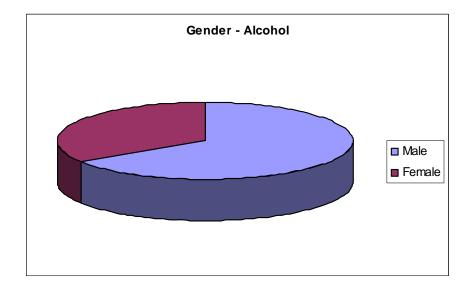
Alcohol

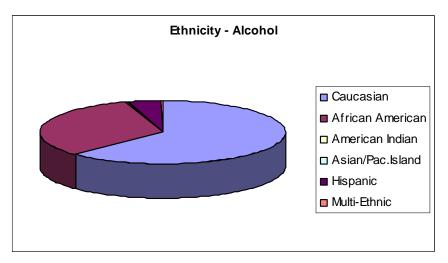
The specific focus area of calls pertaining to Alcohol make up 20.70% of the total calls for FY07. Demographically viewing this category shows Males with 65.71%, Caucasians with 62.44% and the unemployed with 65.63% of calls. Regionally, region 3 contains 45.08% of calls and mirrors the call distribution for the entire state.

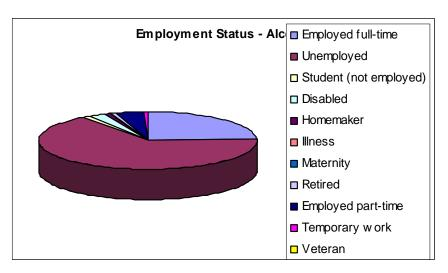
	Male	1828
GENDER	Female	954
2	1 emale	954
GE		
	TOTAL	2782
	Caucasian	1737
	African American	908
<u></u>	American Indian	4
딜	Asian/Pac.Island	6
ETHNICITY	Hispanic	122
Ш	Multi-Ethnic	5
	TOTAL	2782
	I TOTAL	2102
	Employed full-time	680
	Unemployed	1823
SI	Student (not employed)	34
 T	Disabled	69
EMPLOYMENT STATUS	Homemaker	17
눌	Illness	4
Ξ	Maternity	2
 	Retired	21
P	Employed part-time	113
	Temporary work	18
	Veteran	1
	TOTAL	2782
	•	
Щ	Birth-5	0
Į Š	6-18	48
RA	19-59	2673
AGE RANGE	60+	61
Ă	TOTAL	2782



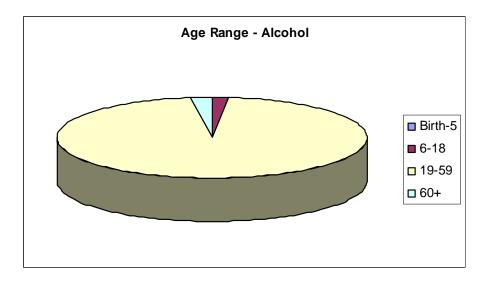




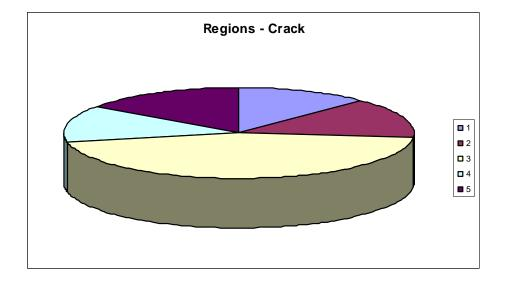








	1	341
7	2	402
<u> </u>	3	1254
REGION	4	370
<u> </u>	5	415
	TOTAL	2782







Crack

The specific focus area of calls pertaining to Crack make up 23.99% of the total calls for FY07. Demographically viewing this category shows Males with 62.34%, African Americans with 49.81% and the unemployed with 81.39% of calls. Regionally, region 3 contains 41.35% of calls and mirrors the call distribution for the entire state.

ĸ	Male	2010
IDE	Female	1214
GEN	TOTAL	3224

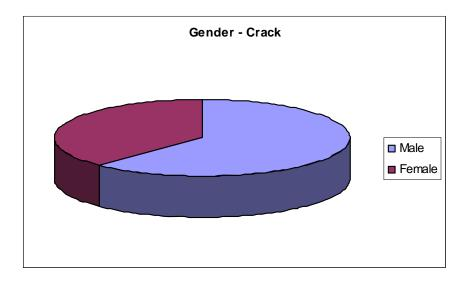
	Caucasian	1546
_	African American	1606
Ĺ	American Indian	5
ETHNICITY	Asian/Pac.Island	6
l	Hispanic	59
ш	Multi-Ethnic	2
	TOTAL	3224


	Employed full-time	426
	Unemployed	2624
Sn	Student (not employed)	20
STATUS	Disabled	48
	Homemaker	6
EMPLOYMENT	Illness	0
₩	Maternity	0
	Retired	5
ᆸ	Employed part-time	66
E	Temporary work	25
	Veteran	4
	TOTAL	3224

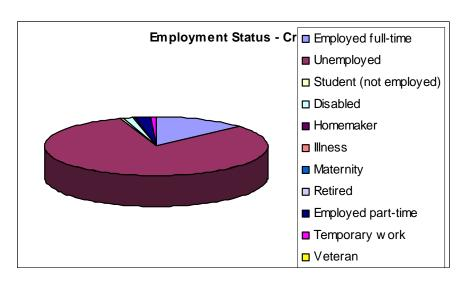
Ш	Birth-5	0
RANGE	6-18	50
	19-59	3154
GE	60+	20
Ă	TOTAL	3224





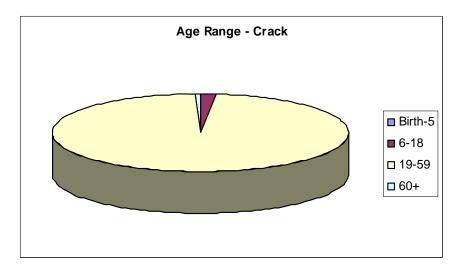




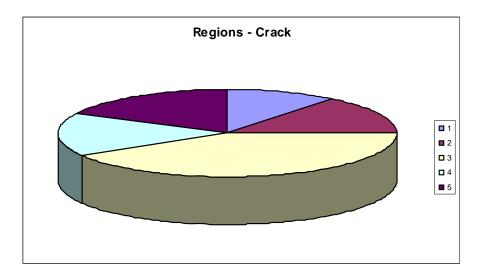








REGION	1	337
	2	470
	3	1333
	4	519
	5	565
	TOTAL	3224







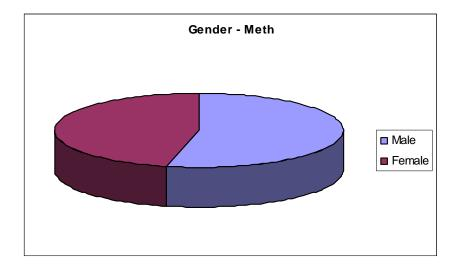
Methamphetamines


The specific focus area of calls pertaining to Methamphetamines make up 8.08% of the total calls for FY07. Demographically viewing this category shows Males with 53.59%, Caucasians with 92.17% and the unemployed with 78.45% of calls. Regionally, the distribution is more even that the entire call base with region 3 containing 34.35% of calls, Regions 1 and 2 above 20% and Regions 4 and 5 averaging 11%.

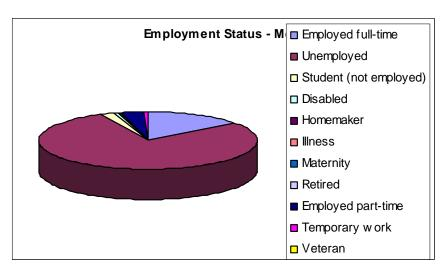
<u> </u>	Male	582
	Female	504
GENDER	TOTAL	1086
	Caucasian	1001
	African American	53
ETHNICITY	American Indian	3
O Z	Asian/Pac.Island	7
Ŧ	Hispanic	22
Ш	Multi-Ethnic	0
	TOTAL	1086
	•	
	Employed full-time	156
	Unemployed	852
NS	Student (not employed)	23
AT	Disabled	7
EMPLOYMENT STATUS	Homemaker	2
Z	Illness	0
Ξ	Maternity	3
o V	Retired	0
<u> </u>	Employed part-time	38
E	Temporary work	4
	Veteran	1
	TOTAL	1086
	-	
Щ	Birth-5	0
AGE RANGE	6-18	52
R A	19-59	1031
Ю Ш	60+	3
Ă	TOTAL	1086



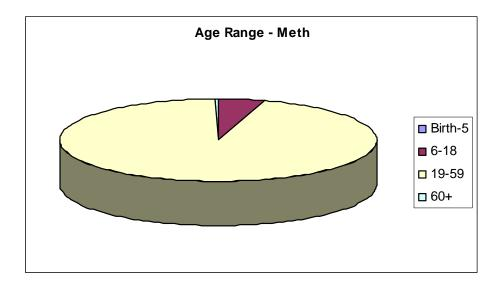




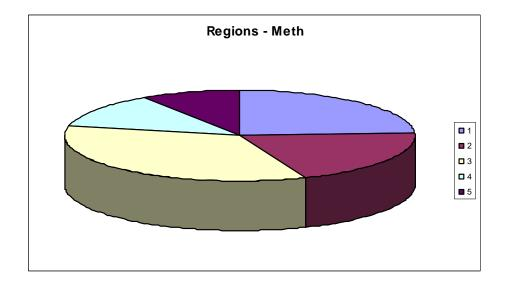








REGION	1	258
	2	220
	3	373
	4	135
	5	100
	TOTAL	1086







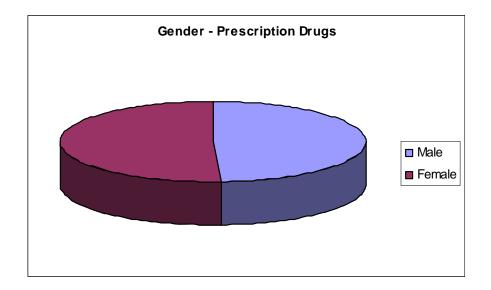
Prescription Drugs

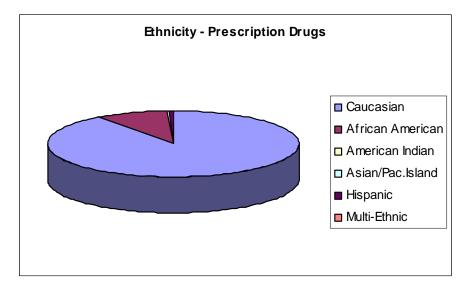
The specific focus area of calls pertaining to Prescription Drugs make up only 5.38% of the total calls for FY07. Demographically viewing this category shows Males and Females at an almost even split with 49.10% and 50.90% respectively. Caucasians make up 89.76% and the unemployed 68.46% of the calls. Regionally, the distribution is more even that the entire call base with region 3 containing 28.77% of calls. Region 5 is a close second with 22.68%. The remaining regions average 16.2%.

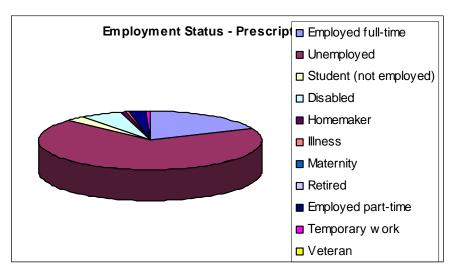
Щ Ж	Male	355
	Female	368
GENDER	TOTAL	723
	Caucasian	649
	African American	67
Ţ		
<u>i</u>	American Indian	0
ETHNICITY	Asian/Pac.Island	2
ET	Hispanic	4
	Multi-Ethnic	1
	TOTAL	723
	Γ=	1
	Employed full-time	133
10	Unemployed	495
ž	Student (not employed)	21
	Disabled	43
်	Homemaker	4
E.	Illness	4
ME	Maternity	1
, O	Retired	0
EMPLOYMENT STATUS	Employed part-time	17
E	Temporary work	5
	Veteran	0
	TOTAL	723
Щ	Birth-5	0
AGE RANGE	6-18	27
RA	19-59	684
Ш	60+	12
¥	TOTAL	723
	=	





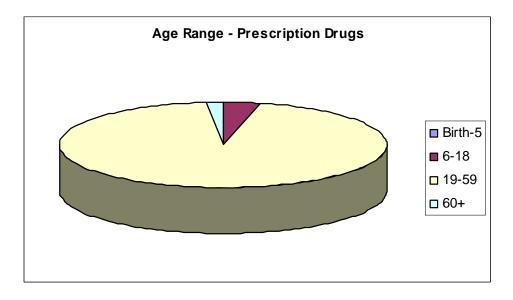




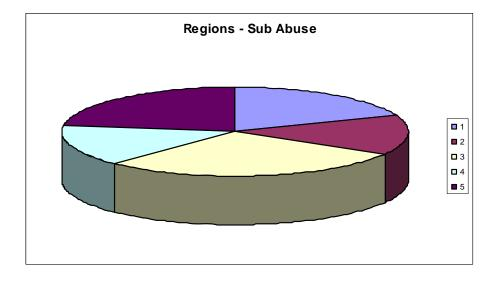








REGION	1	139
	2	103
	3	208
	4	109
	5	164
	TOTAL	723







Substance Abuse

The specific focus area of calls pertaining to Substance Abuse is a more encompassing focus making up 69.92% of the total calls for FY07. Demographically viewing this category shows Males with 62.20%, Caucasians with 61.63% 89.76% and the unemployed with 68.91% of the calls. Regionally, the distribution leans heavily towards region 3 which contains 42.32% of calls. The remaining regions average 14.42%.

ER	Male	5844
NDE	Female	3552
GEN	TOTAL	9396

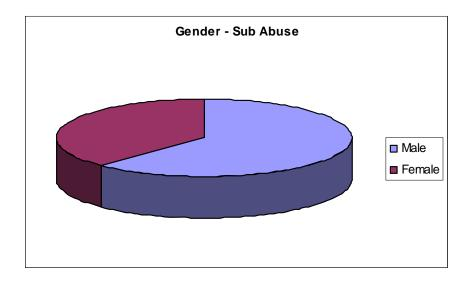
ETHNICITY	Caucasian	5791
	African American	3240
	American Indian	20
	Asian/Pac.Island	31
	Hispanic	305
	Multi-Ethnic	9
	TOTAL	9396

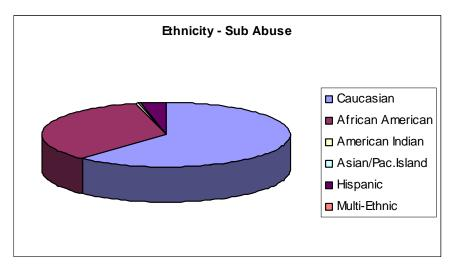
	Employed full-time	2059
Sn	Unemployed	6475
	Student (not employed)	200
STATUS	Disabled	197
	Homemaker	35
EMPLOYMENT	Illness	7
	Maternity	5
	Retired	40
ᇫ	Employed part-time	305
EM	Temporary work	65
	Veteran	8
	TOTAL	9396

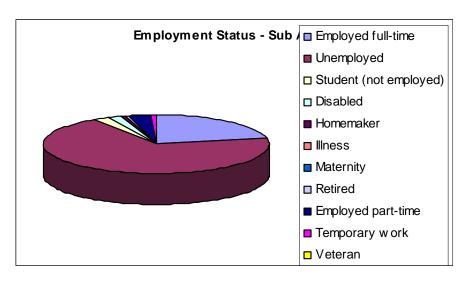
й	Birth-5	0
RANGE	6-18	297
L AZ	19-59	8987
AGE	60+	112
Ă	TOTAL	9396





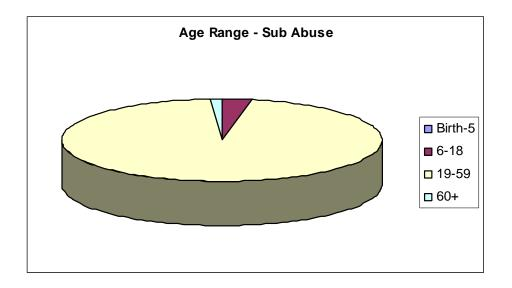












REGION	1	1220
	2	1351
	3	3976
	4	1405
	5	1444
	TOTAL	9396

